

Should We Be Cementing More Hips in the USA in 2022?

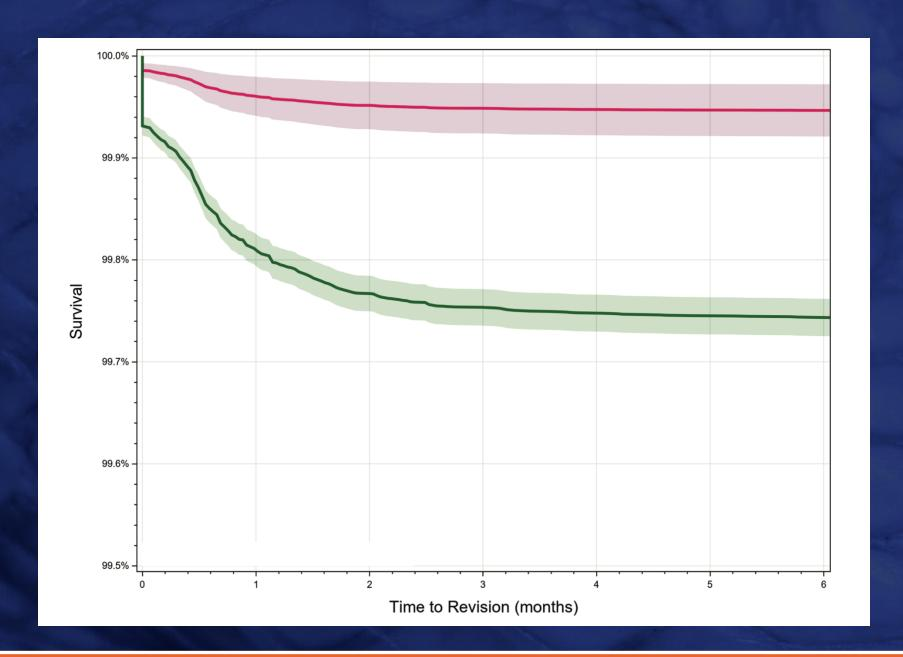
Chancellor F. Gray
Associate Professor & Physician Director of Quality
Department of Orthopaedic Surgery

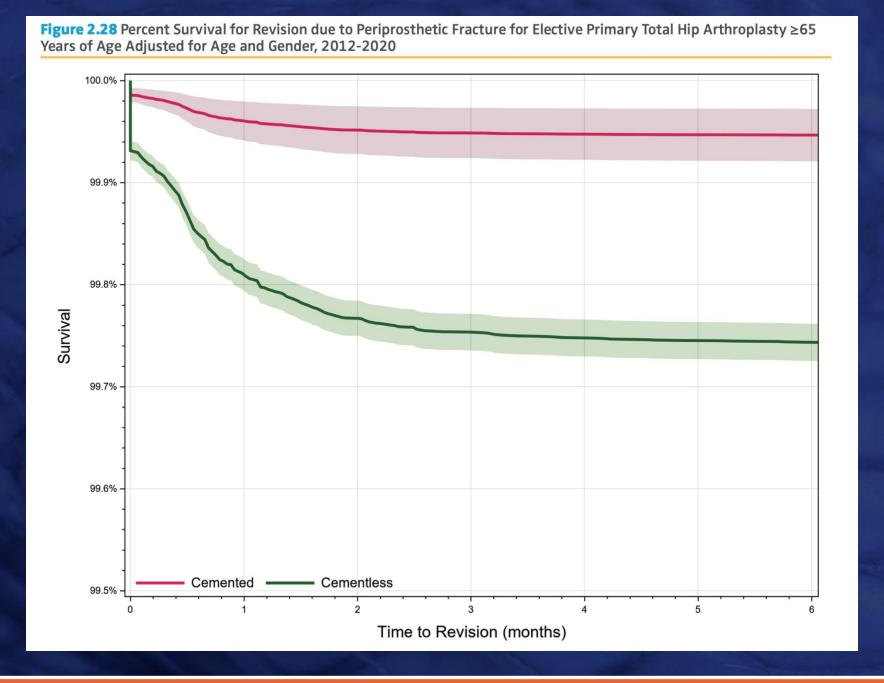


Disclosures

- AAOS Board or Committee Member
- Consultant for Smith&Nephew
- Consultant and Royalties Adler Orthopaedics

No financial disclosures relevant to this talk





What Are the Current Usage Patterns?

- National Joint Registry (Britain): 32.3% across all age groups
- Australian/ New Zealand NJRR: ~30%
- Swedish Register: 58%

*all 2021 data

Figure 2.25 Cemented Femoral Stem Fixation in Elective Primary Total Hip Arthroplasty Procedures, 2012-2020 (N=597,511)

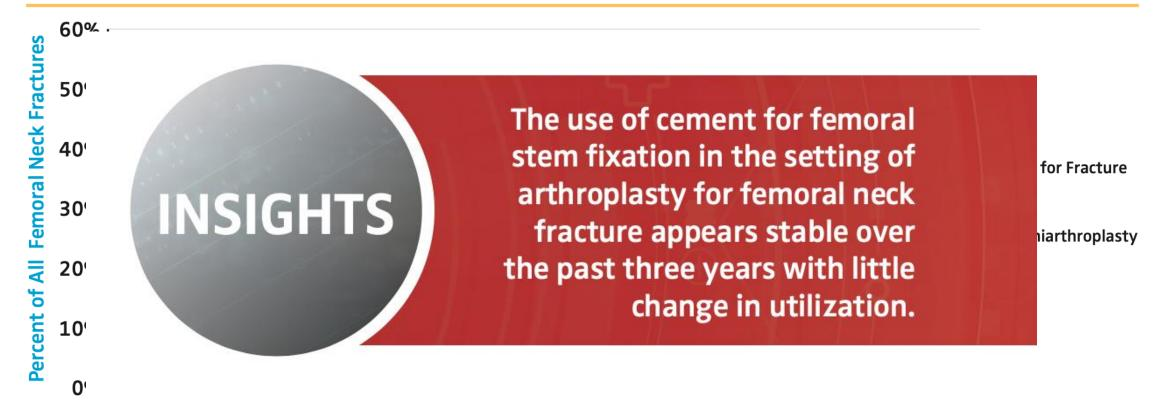
7% _|

INSIGHTS

The trend towards increasing use of cement for femoral component fixation in primary elective THA continues to increase and has doubled since 2013.



Figure 2.6 Cemented Fixation for Femoral Stems in Total Hip Arthroplasty and Hemiarthroplasty for Femoral Neck Fracture, 2012-2020 (N=32,356)



So...Why Aren't We Cementing More Hips in the US?

- 1. Performance
- 2. Bone Cement Implantation Syndrome
- 3. Cost?
- 4. Speed/ Efficiency
- 5. Familiarity

Performance

Figure 2.26 Cumulative Percent Revision for Femoral Stem Fixation for Elective Primary Total Hip Arthroplasty Males ≥65 Years of Age with Primary Osteoarthritis Age Adjusted, 2012-2020

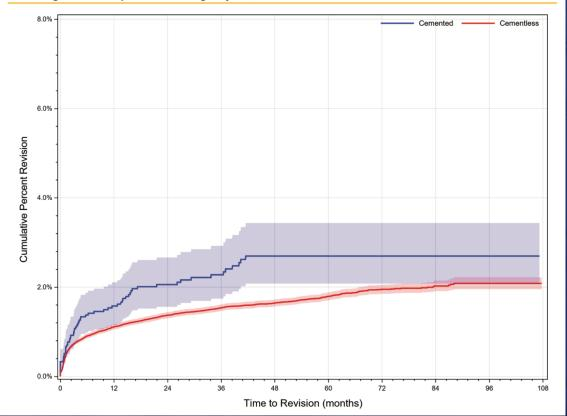
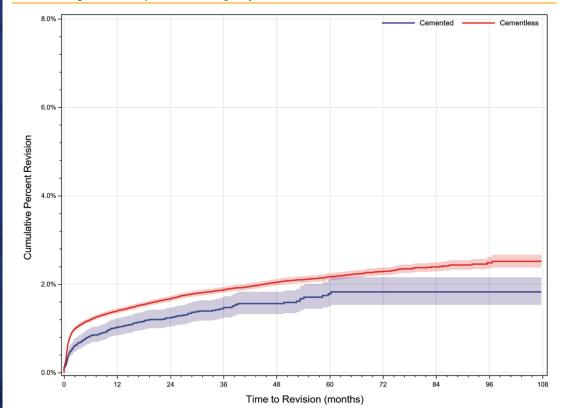


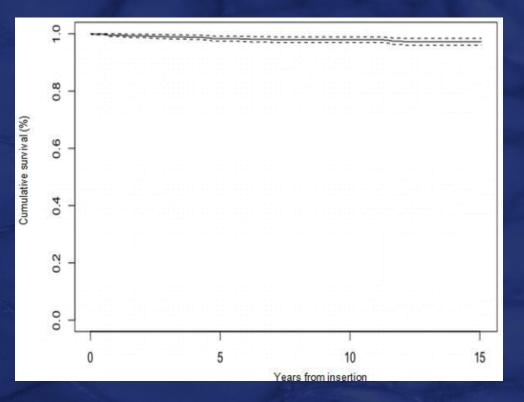
Figure 2.27 Cumulative Percent Revision for Femoral Stem Fixation for Elective Primary Total Hip Arthroplasty Females ≥65 Years of Age with Primary Osteoarthritis Age Adjusted, 2012-2020



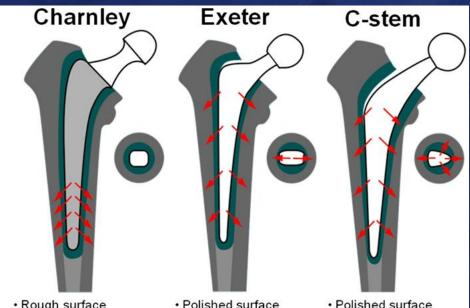
Performance



- Single center (non-designer) series
- Exeter V40 only- "taper slip" design
- 829 stems in 745 patients
- 97.6% survivorship at minimum 10 years



Composite Beam vs Taper Slip



- · Rough surface
- · Bonded implant-cement interface
- Composite-beam
- Fig. 1

Drawing showing the principal design characteristics of the three femoral prostheses studied.

Non-bonded implant

cement interface

 Taper-slip · Double-tapered · Non-bonded implant

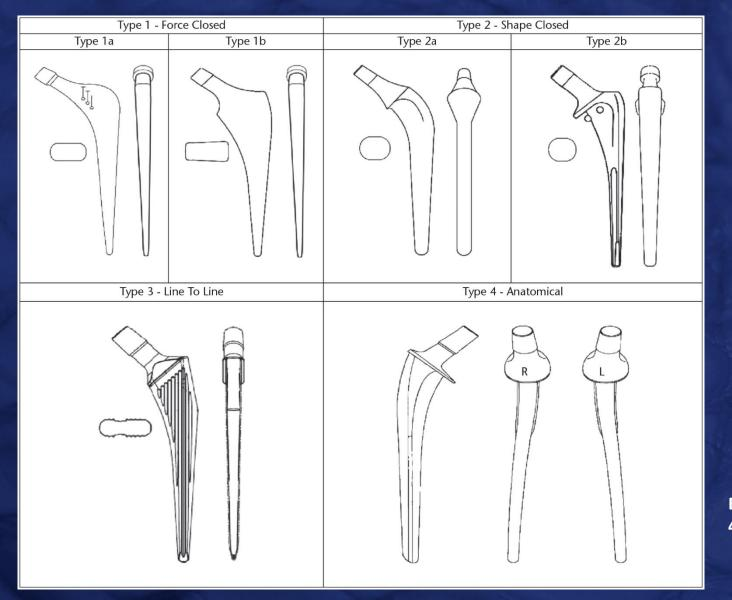
cement interface

Taper-slip

· Triple-tapered

- Differing design philosophies
- Composite Beam stems:
 - Charnley, Spectron, Synergy cemented and Summit cemented
 - Also called "shape-closed"
- Taper Slip stems:
 - Exeter, C-stem
 - "Force-closed"

Fig. 1



EFORT Open Reviews 5, 4; 10.1302/2058-5241.5.190034

Schematic diagram demonstrating the classification system of cemented femoral stem design. Revision stem for each type can be subclassified into the short or long version, Rs and Rl respectively (e.g. Type 1Rs).

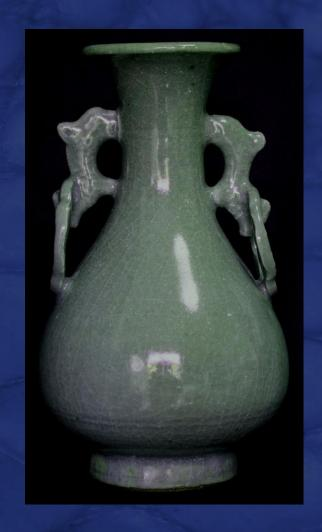
The So-Called "French Paradox"

• "Excellent long-term outcomes [in several French cemented stems] despite the presence of a radiographically thin cement mantle, though thin mantles have been shown to be prone to failure..."

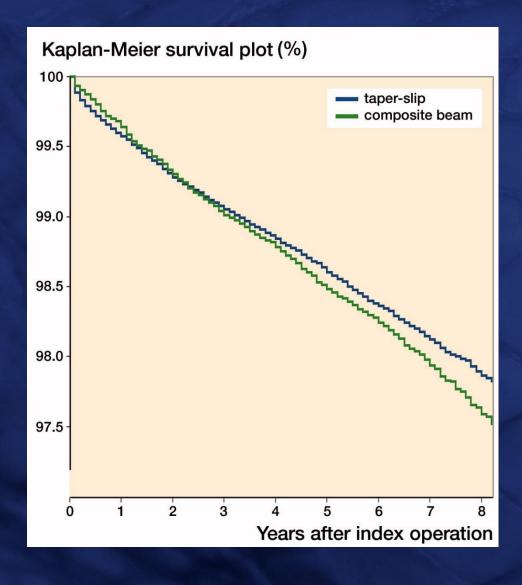
Clauss M, "The 'French paradox' may not be a paradox after all—but for what reason?", Bone and Joint Research 2019

How Do Cemented Stems Fail?

- Infection (esp short term)
- Aseptic Loosening (esp long term)
 - "Crazing"
 - Result of long-term loads to subyield levels
 - PMMA "cold flow"



Performance



- National Joint Register
- ~300,000 cemented THAs
- Compared two design philosophies:
 - Composite Beam
 - Taper Slip
- All greater than 97% at ~ 10 years

ACTA ORTHOPAEDICA 2019, VOL. 90, NO. 3, 214-219 https://doi.org/10.1080/17453674.2019.1582680





Not all cemented hips are the same: a register-based (NJR) comparison of taper-slip and composite beam femoral stems

Hussain A Kazi^a, Sarah L Whitehouse^b, Jonathan R Howell^a, and A John Timperley^{a,c}

^a Princess Elizabeth Orthopaedic Centre, Royal Devon and Exeter NHS Foundation Trust, Exeter, UK; ^b Queensland University of Technology (QUT), Brisbane, Queensland, Australia; ^c University of Exeter, Exeter, UK

В LA Bo LA "Hypoxia occurrin RV cementa insertior tourniqu O cemente RA

he

LVOT

RV

ted THAs omer

BCIS

Table 4 Significant risk factors for developing BCIS

Pre-existing disease
Pre-existing pulmonary hypertension
Significant cardiac disease
New York Heart Association class 3 or 4
Canadian Heart Association class 3 or 4
Surgical factors
Pathological fracture
Inter-trochanteric fracture
Long-stem arthroplasty

	Finger packing		Cement gun	
	Peak pressure (mean, mm Hg)	Mean pressure (mean, mm Hg)	Peak pressure (mean, mm Hg)	Mean pressure (mean, mm Hg)
Unvented femur				
Cementation ³⁵	608	127	1177	322
Unvented femur (cadaveric studi	es)			
Cementation ³⁵	881	229	2051	374
Prosthesis insertion ³⁵	4931	3140	5003	3008
Vented femur				
Cementation ⁶⁵	>117			
Prosthesis insertion ⁶⁵	>190			

Donaldson AJ, "Bone Cement Implantation Syndrome," Brit J of Anes, 2009

Cost

- ~\$300 cheaper per case in 2009 dollars
- Included cost of cement prep equipment and cement itself

Clin Orthop Relat Res (2009) 467:1546–1551 DOI 10.1007/s11999-008-0485-z

ORIGINAL ARTICLE

Cementless Femoral Prostheses Cost More to Implant than Cemented Femoral Prostheses

Aasis Unnanuntana MD, Apostolos Dimitroulias MD, Michael P. Bolognesi MD, Katherine L. Hwang MS, Stuart B. Goodman MD, PhD, Randall E. Marcus MD

HIP

Cost savings of using a cemented total hip replacement

OURNA, OURNA, 1948

AN ANALYSIS OF THE NATIONAL JOINT REGISTRY DATA

E. J. Griffiths, D. Stevenson, M. J. Porteous

- ~ 200 British Pounds Sterling cheaper per construct
- Cost savings ~ 10 million with additional ~ 5-10 million in revision reduction

So...Why Aren't We Cementing More Hips in the US?

- 1. Performance
- 2. Bone Cement Implantation Syndrome
- 3. Cost?
- 4. Speed/ Efficiency
- 5. Familiarity

Focus on Intra-op Workflow

- Several commercially available systems with no difference in broaching
- Decision can be made throughout case
- Have cement and prepequipment nearby if any question
- Do regularly with your teams +/trainees to keep everyone fresh



Simple Workflow

- After neck cut, check bone quality
- Prep and finish acetabulum as normal
- Prep femur as normal but have team open cementation equipment as you start
- Once trialing complete, prep canal and have tech mix cement




Arthroplasty Today 2 (2016) 211–218



Contents lists available at ScienceDirect

Arthroplasty Today

journal homepage: http://www.arthroplastytoday.org/



Systematic review

Still no single gold standard for using cementless femoral stems routinely in total hip arthroplasty

Joseph T. Moskal, MD ^{a, *}, Susan G. Capps, PhD ^b, John A. Scanelli, MD ^c

"Older patients with cementless fixation increase the risk of revision, there is no clear fixation advantage in mid-aged patients, and younger patients fare better with cementless fixation. Although cementless femoral fixation for THA has evolved to the "new standard," it has not been proven to be the "gold standard" for all patients"

Should We Be Cementing More Hips in the US? UCSF Arthroplasty for the Modern Surgeon

Chancellor F. Gray



